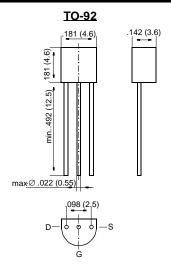
BS250

DMOS Transistors (P-Channel)



Dimensions in inches and (millimeters)

FEATURES

- High input impedance
- ♦ High-speed switching
- ♦ No minority carrier storage time
- ♦ CMOS logic compatible input
- No thermal runaway
- No secondary breakdown



MECHANICAL DATA

Case: TO-92 Plastic Package Weight: approx. 0.18 g

On special request, this transistor is also manufactured in the pin configuration TO-18.

MAXIMUM RATINGS AND ELECTRICAL CHARACTERISTICS

Ratings at 25 °C ambient temperature unless otherwise specified

Symbol	Value	Unit	
-V _{DSS}	60	V	
-V _{DGS}	60	V	
V _{GS}	± 20	V	
-I _D	250	mA	
P _{tot}	0.831)	W	
Tj	150	°C	
T _S	-65 to +150	°C	
	-V _{DSS} -V _{DGS} V _{GS} -I _D P _{tot} T _j	-V _{DSS} 60 -V _{DGS} 60 V _{GS} ± 20 -I _D 250 P _{tot} 0.83¹¹) T _j 150	

¹⁾ Valid provided that leads are kept at ambient temperature at a distance of 2 mm from case.

Inverse Diode

	Symbol	Value	Unit
Max. Forward Current (continuous) at T _{amb} = 25 °C	l _F	0.3	А
Forward Voltage Drop (typ.) at $V_{GS} = 0$, $I_F = 0.12$ A, $T_j = 25$ °C	V _F	0.85	V



BS250

ELECTRICAL CHARACTERISTICS

Ratings at 25 °C ambient temperature unless otherwise specified

	Symbol	Min.	Тур.	Max.	Unit
Drain-Source Breakdown Voltage at $-I_D = 100 \mu A$, $V_{GS} = 0$	-V _{(BR)DSS}	60	70	-	V
Gate Threshold Voltage at V _{GS} = V _{DS} , -I _D = 1 mA	-V _{GS(th)}	1.0	2.0	3.0	V
Gate-Body Leakage Current at $-V_{GS} = 15 \text{ V}$, $V_{DS} = 0$	-I _{GSS}	_	_	20	nA
Drain Cutoff Current at -V _{DS} = 25 V, V _{GS} = 0	-I _{DSS}	_	_	0.5	μА
Drain-Source ON Resistance at –V _{GS} = 10 V, –I _D = 0.2 A	R _{DS(ON)}	_	3.5	5.0	Ω
Thermal Resistance Junction to Ambient Air	R _{thJA}	_	_	150 ¹⁾	K/W
Forward Transconductance at $-V_{DS} = 10 \text{ V}$, $-I_D = 0.2 \text{ A}$, $f = 1 \text{ MHz}$	g _m	_	150	-	mS
Input Capacitance at $-V_{DS} = 10 \text{ V}$, $V_{GS} = 0$, $f = 1 \text{ MHz}$	C _{iss}	_	60	_	pF
Switching Times at $-V_{GS}$ = 10 V, $-V_{DS}$ = 10 V, R_D = 100 Ω Turn-On Time Turn-Off Time	t _{on}	_ _	5 25		ns ns

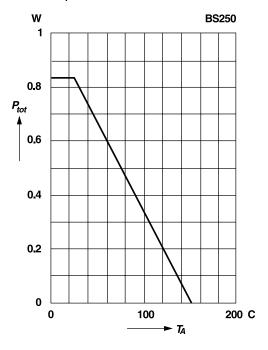
¹⁾ Valid provided that leads are kept at ambient temperature at a distance of 2 mm from case.



RATINGS AND CHARACTERISTIC CURVES BS250

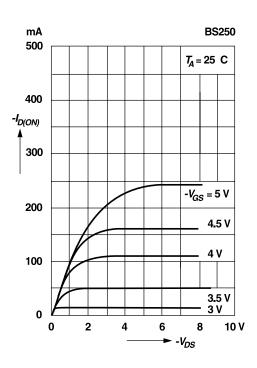
Admissible power dissipation versus temperature

Valid provided that leads are kept at ambient temperature at a distance of 2 mm from case



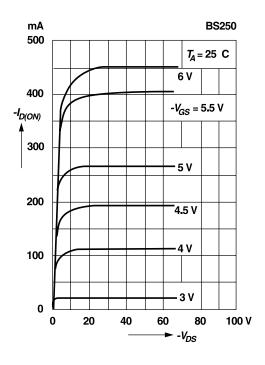
Saturation characteristics

Pulse test width 80 ms; pulse duty factor 1%

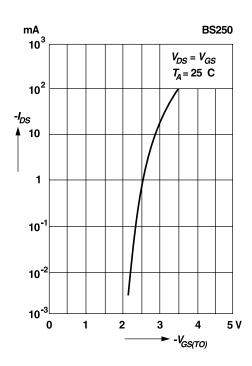


Output characteristics

Pulse test width 80 ms; pulse duty factor 1%



Drain-source current versus gate threshold voltage

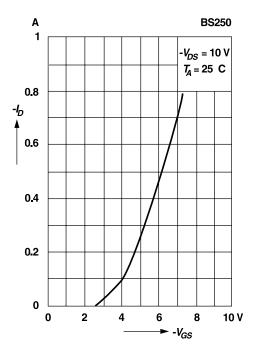




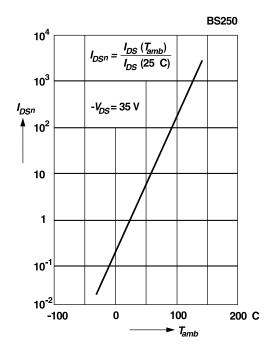
RATINGS AND CHARACTERISTIC CURVES BS250

Drain current versus gate-source voltage

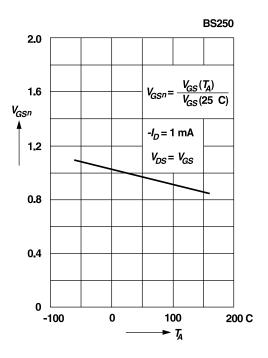
Pulse test width 80 ms; pulse duty factor 1%



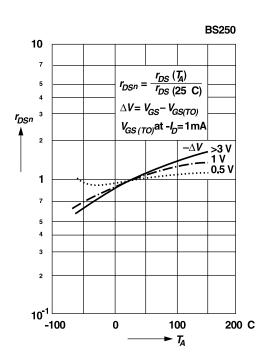
Normalized drain-source current versus temperature



Normalized gate-source voltage versus temperature



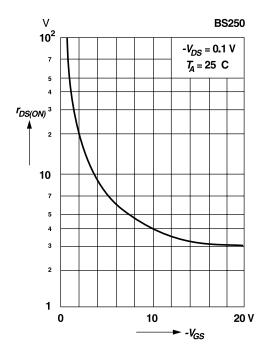
Normalized drain-source resistance versus temperature





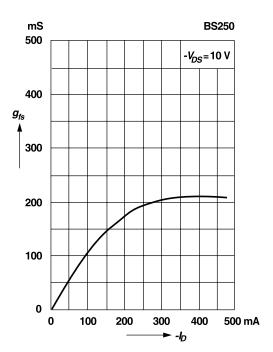
RATINGS AND CHARACTERISTIC CURVES BS250

Drain-source resistance versus gate-source voltage



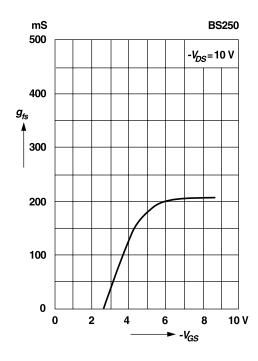
Transconductance versus drain current

Pulse test width 80 ms; pulse duty factor 1%



Transconductance versus gate-source voltage

Pulse test width 80 ms; pulse duty factor 1%



Capacitance versus drain-source voltage

